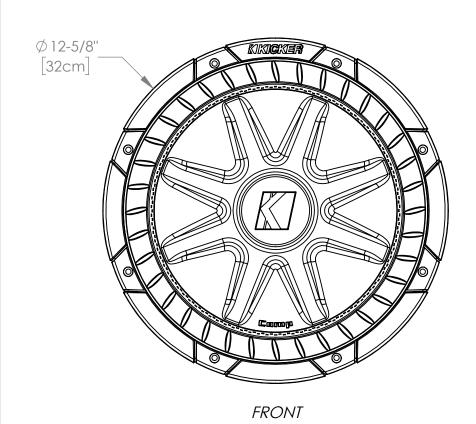
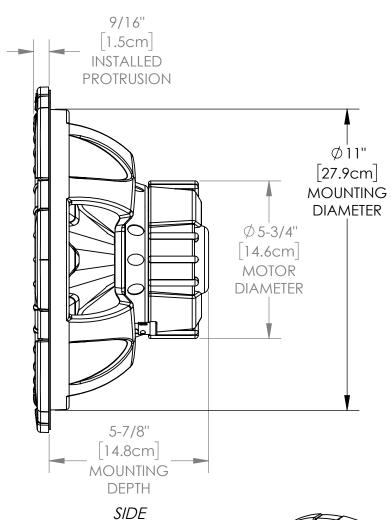
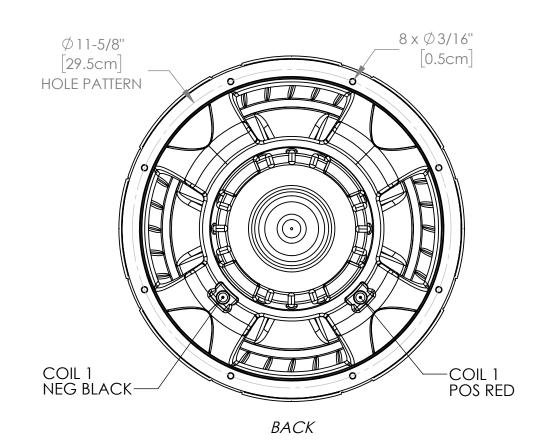
CARTON ART VIEWS/PUBLISHED **DIMENSIONS SHEET**

MOUNTING DEPTH DIMENSION ROUNDED UP TO NEAREST 1/16th"

measured inches convert to mm equivalent add 1.6mm=1/16th then software rounds to nearest 1/16th







ISOMETRIC

CUSTOMER SERVICE DIMENSIONS 5) stillwater**designs**

12" Comp Subwoofer REV SHEET A 1/1

SIZE DWG. NO. B 43C12-CSD

Item Number	Impedance
43C124	40HM SVC

3