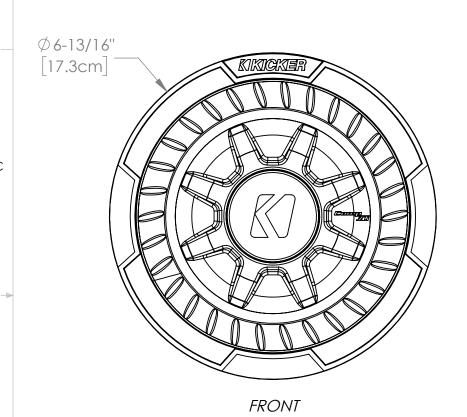
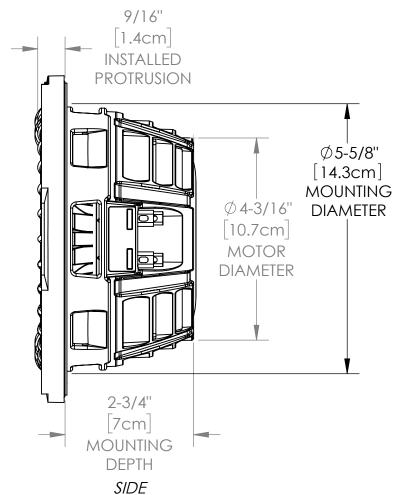
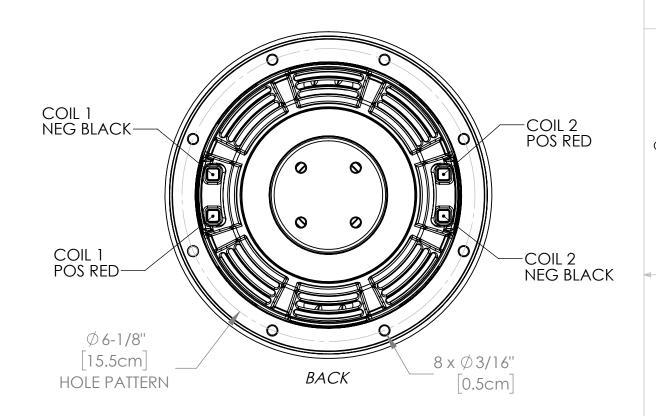
CARTON ART VIEWS/PUBLISHED **DIMENSIONS SHEET**

MOUNTING DEPTH DIMENSION ROUNDED UP TO NEAREST 1/16th"

measured inches convert to mm equivalent add 1.6mm=1/16th then software rounds to nearest 1/16th







Item Number	Impedance
48CWRT672	20HM DVC
48CWRT674	40HM DVC

ISOMETRIC

CUSTOMER SERVICE DIMENSIONS 5) stillwaterdesigns

6.75" CompRT Subwoofer B 48CWRT67-CSD B 2/3