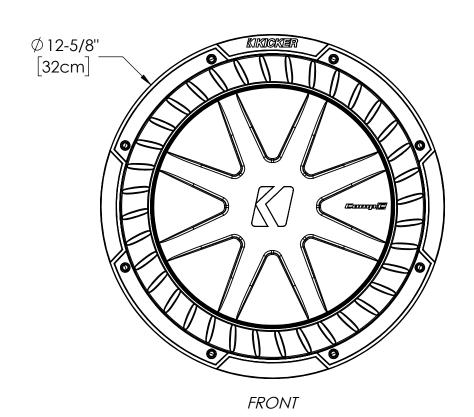
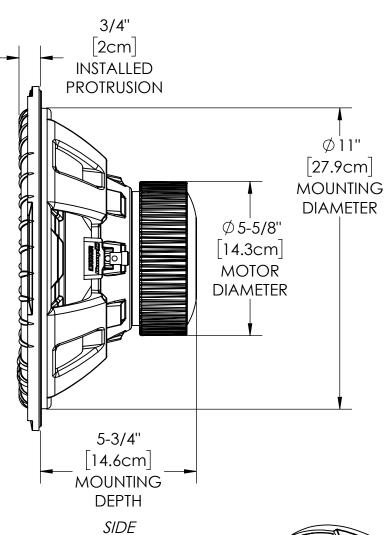
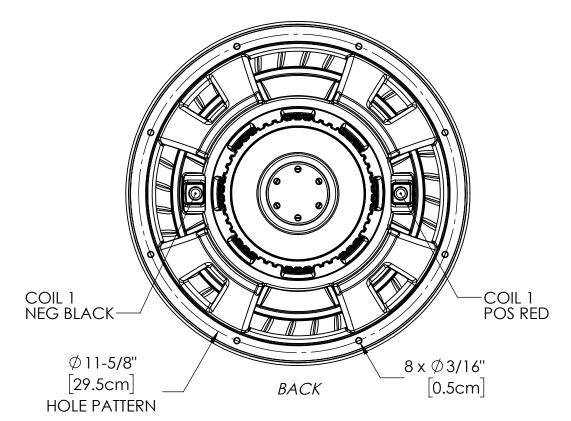
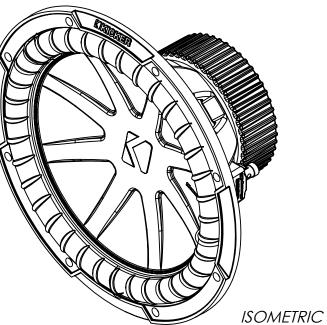
**CARTON ART** VIEWS/PUBLISHED **DIMENSIONS SHEET**  MOUNTING DEPTH DIMENSION ROUNDED UP TO NEAREST 1/16th"

measured inches convert to mm equivalent add 1.6mm=1/16th then software rounds to nearest 1/16th









**CUSTOMER SERVICE DIMENSIONS 5)** stillwaterdesigns

12" CompC Subwoofer SIZE DWG. NO. B 50CWC12-CSD

8

Impedance

40HM SVC

Item Number

50CWCS124

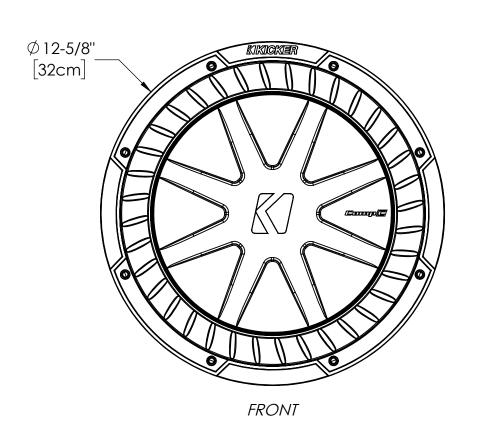
3

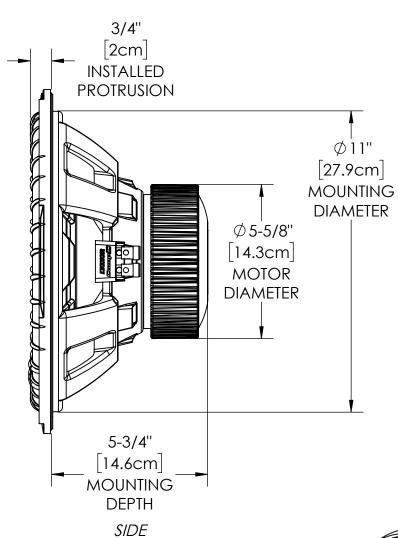
REV SHEET B 4/6

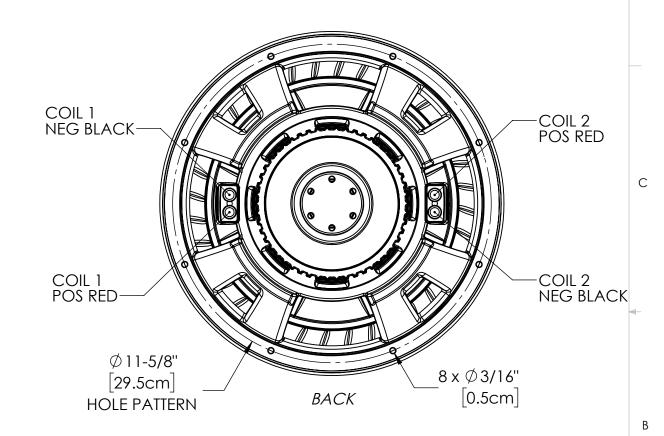
CARTON ART VIEWS/PUBLISHED DIMENSIONS SHEET

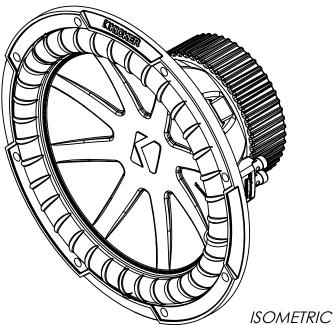
MOUNTING DEPTH DIMENSION ROUNDED UP TO NEAREST 1/16th"

measured inches convert to mm equivalent add 1.6mm=1/16th then software rounds to nearest 1/16th









CUSTOMER SERVICE DIMENSIONS

KICKER

S) stillwaterdesigns

ESCRIPTION:

12" CompC Subwoofer

B 50CWC12-CSD

Item NumberImpedance50CWCD1244OHM DVC

8

7

5

1

3

)

REV SHEET B 6/6